

Revision: A0



PRODUCT SPECIFICATION ALKALINE 9V BATTERY

Type Designation: 6LR61/9V

Prepared by :_ \(\mathbb{q}\) \(\mathbb{h}\) \(\mathbb{h}\)

Checked by : 1819/18

Issued Date : 2009-02-05

RECORD OF REVISION

TYPE DESIGNATION:6LR61					
REV. No.	REASON	CONTENTS	DATE	PREPARE	REMARK
0	Initial Released		2009-01-10	CHEN H.H.	

Document No.: JSS007.2009

1. Scope:

This specification is applicable to Pairdeer alkaline cell, 6LR61 (Mercury and Cadmium free) distributed by ZHONGYIN (NINGBO) BATTERY CO., LTD.

2. Law & Regulation Compliances:

This product complies with EU's battery directive (2006/66/EC).

Packaging materials comply with EU's directive on packaging materials and waste (94/62/EC)

3. General:

3.1 Type designation

IEC/ JIS 6LR61 ANSI 1064A Common 9V

3.2 Chemical system: Zn/KOH-H₂O/MnO₂

3.3 Nominal voltage: 9.0 V

3.4 Weight: Approximate 45 g

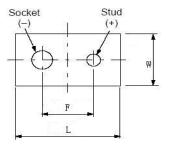
3.5 Dimension (mm)

The dimensions shall be in accordance with the below figures both prior to and after service output test.

Measuring equipment shall be with an accuracy $\,\pm 0.05 \text{mm}$ at least.

	min	max	
Н	46.5	48.5	
S	-	46.4	
F	12.45	12.95	
L	24.5	26.5	
W	15.5	17.5	

υ н



3.6 Capacity: Approximate 500mAh (35mA, 24h/d, 20°C, e.v.= 5.4V)

3.7 Operation temperature : -18° C $\sim 50^{\circ}$ C Recommend storage temperature : Not exceed 30 $^{\circ}$ C

Revision: A0

Tech. Dept. of Zhongyin (Ningbo) Battery Co., Ltd. Add: 128 Xingguang Road, Hi-Tech Park, Ningbo, China

Tel: 86 574 87491087 Fax: 86 574 87493903 WebSite: http://www.sonluk.com

Document No.: JSS007.2009

4. Appearance

The battery visually inspected by unaided eye 30cm away from battery. The battery shall be free from dents, scratch, rust and extruded internal compounds, such as sealing compounds and etc, and serious displacement of artwork. Appearance defects shall not be observed that may adversely affect actual use or performance of batteries.

5. Electrical Characteristics

Unless otherwise stated, all measurements are to be performed at a **Standard Environment** of

20 ± 2°C 60 ± 15% RH.

All samples are normalized for 8 hours at least at the above environment prior to measurement. The digital voltmeter (DCM) is with the precision of 1mV (internal resistance not less than 1 Megohm). The load resistance of the total circuit is accurate within ±0.5% of the specified value.

5.1 Open circuit voltage and closed circuit voltage (Load resistance 180Ω , 0.3S)

1		OCV(V)	CCV(V)	S.C.(A) (reference)	
Initial	Min	9.2	8.8	2.7	
	Normal	9.5	9.2	4.0	
After 1 year	Min	9.0	8.5	1.8	
	Normal	9.3	9.0	3.0	

5.2 Service output

Load		35mA	270 Ω	620 Ω	
Test mode		24h/d	1h/d	2h/d	
End voltage		5.4V	5.4V	5.4V	
Unit		h	h	h	
Initial	MAD	13.5	17.5	43.5	
	Normal	15.0	19.0	46.0	
After 1 year	MAD	12.0	16.0	41.5	
	Normal	13.5	17.5	43.5	

m: minute

h: hour

d: day

Remark: 1) The initial discharge test shall commence within 30 days of manufacture. During stored period, the cells shall be stored under room temperature conditions.

- 2) Lot release service output test is conducted by 35mA continuous discharging to 5.4volts
- The batteries shall not leak during the service life test before the end voltage reached.

Revision: A0 Page 2 of 6

WebSite: http://www.sonluk.com

odel No.: 6LR61 Document No.: JSS007.2009

6. Leakage Resistance

6.1 Over discharge leakage test

Test conditions: 20±2℃ & RH 60±15%, 35mA continuous discharge 48h.

Number of test samples: 9 batteries

Requirement: No visible leakage; No explosion.

6.2 High temperature leakage test

Test conditions: store 20 days under 60±2°C, then store 4~24h under standard environment.

Number of test samples: 24 batteries

Requirement: No visible leakage; No explosion.

7. Security Characteristics

7.1 User Drop Test

This test simulates the situation when a battery is accidentally dropped.

Test conditions: Undischarged test batteries shall be dropped from a height of 1 m onto a

concrete surface. Each test battery shall be dropped six times, once in each face. The test batteries shall be stored for 1 h afterwards.

Number of test sets: 5 batteries

Requirement: No fire, No explosion or leakage.

7.2 Short-circuit explosion-proof characteristics

This test simulates an external short circuit of a battery during daily handling of batteries.

Test conditions: Positive and negative terminals of an undischarged battery shall be connected directly. The circuit shall be completed for 24 h or until the battery case temperature has returned to ambient. The resistance of the inter-connecting circuitry shall not exceed $0.1~\Omega$.

Number of test samples: 5 batteries

Requirement: No fire or explosion; Leakage is allowable.

8. Expiry Date:

5 years

9. Expiry Date Marking:

- 9.1 Unless otherwise specified, each battery will carry a manufacturing date code followed by month and year of manufacturing for domestic and manufacturing date code followed by month and year of expiry for export. (Shelf life 5 years)
- 9.2 For private label, can mark according to customer's requirements.

10. Packaging Requirements

10.1 The total of heavy metal lead, cadmium, mercury, and hexavalent chromium concentration shall not exceed 100 ppm in Packaging materials and printing inks. Ozone depleting substances (ODS) shall not be used in the manufacturing of any packaging.

The printing on each cell label is legible and permanent. Label defects, if any, shall conform to mutually agreed upon limit samples.

Revision: A0 Page 3 of 6



Document No.: JSS007.2009

10.2 It is recommended that packaging for shipment and sales according with Packaging Specification of Pairdeer alkaline cell. For example, 1pc battery in a blister, 30 blisters in a display box, 4*2*1 display boxes in a final outer carton, and 4*2*4 outer cartons on a pallet. Flow chart as next page:

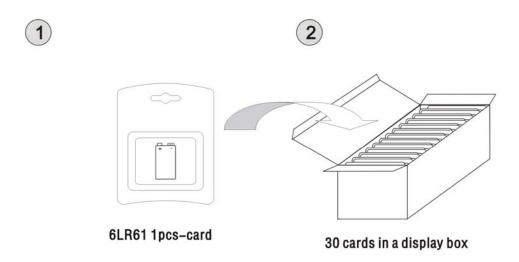
Revision: A0 Page 4 of 6

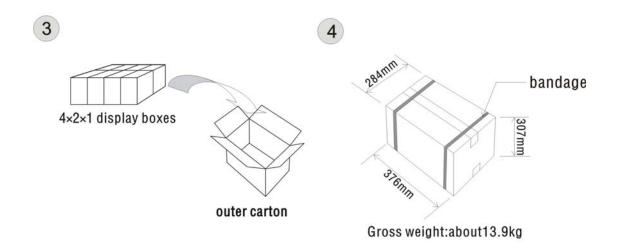
Tech. Dept. of Zhongyin (Ningbo) Battery Co., Ltd. Add: 128 Xingguang Road, Hi-Tech Park, Ningbo, China Tel: 86 574 87491087 Fax: 86 574 87493903

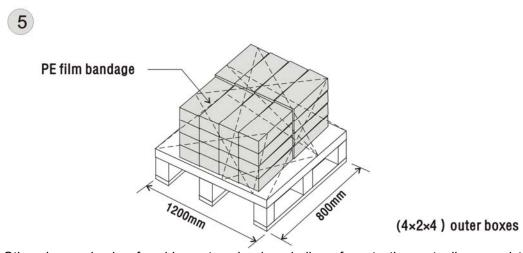
WebSite: http://www.sonluk.com



Document No.: JSS007.2009







10.3 Otherwise packaging for shipment and sales shall conform to the mutually agreed to Packaging Specification of the designated customers.

Revision: A0 Page 5 of 6



Model No.: 6LR61 Document No.: JSS007.2009

11. Component / Information of Ingredients

Chemical Nature: Alkaline zinc-manganese dioxide batteries

Officialical Nature.	Alkaline zine-manganese dioxide batteries				
MATERIALS	APPROXIMATE PERCENT OF TOTAL WEIGHT (%)	CAS NO.	MATERIALS	APPROXIMATE PERCENT OF TOTAL WEIGHT (%)	CAS NO.
Manganese Dioxide (MnO ₂)	~34.0	1313-13-9	Brass	~4.3	12597-71-6
Zinc Powder (Zn)	~13.0	7440-66-6	Fe	~28.0	7439-89-6
Water (H ₂ O)	~6.1	7732-18-5	Ni-plating	~0.3	7440-02-0
Potassium Hydroxide (KOH)	~1.5	1310-58-3	Bi	~0.0027	7440-69-9
Carbon	~1.96	7782-42-5	In	~0.0027	7440-74-6

Chart 1. Discharge diagram

